MONASH University



Centre for Transport Research (CTR), University of Aberdeen Tuesday 22nd January 2008

Olympic Transport Planning – lessons for London (and Glasgow)

Professor Graham Currie Chair of Public Transport, Institute of Transport Studies, Monash University Senior Associate, Booz Allen Hamilton



Me – Professor Graham Currie, Monash University, Melbourne Australia

- Geordie Australian
- Ex Cranfield University Transport Planning Msc (UK)
- Ex London Buses/ West Midlands PTE
- Australia since 1988 Public Transport Consultant Booz Allen Hamilton since 1996 (Still Part Time Employee)
- Australias First Professor of Public Transport since 2003
- Major Special Events Transport Planning Experience
 - Melbourne F1 Grand Prix 1994 Spectator Transport Access Strategy
 - Melbourne Commonwealth Games 2006 Infrastructure
 - Summer Olympics
 - > Atlanta 1996 Independent Transport Review
 - > Sydney 2000 Transport Access Plan (for NSW DoT)
 - > Sydney 2000 Independent Transport Review (for ATHOC)
 - > Athens 2004 Olympic Family Transport Planning (for ATHOC)
 - Beijing 2008 Presentation on Olympic Transport Planning to China Academy of Transportation Sciences
 - > Monash University Olympic Games Knowledge Services
 - > London 2012 Synthesis of TDM Impacts Summer Olympic Games







- **1. Introduction**
- 2. Background
- 3. Approach
- 4. Performance
- 5. Lessons





This is a review of Atlanta, Sydney and Athens Olympic Games transport planning as input for planning of London 2012/ Glasgow 2014

- It concerns the planning and performance of all forms of transport related to the games
- Reference to transport planning issues in Beijing will also be made
- A major focus will be on important lessons for future games planners





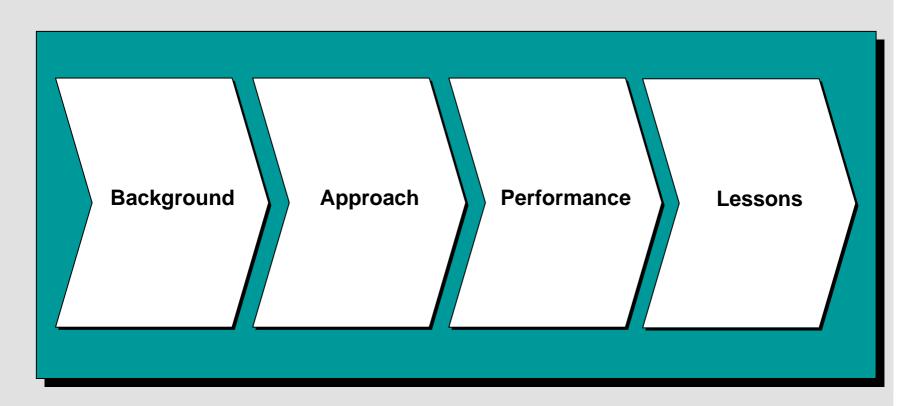
Olympic transport planning is extremely interesting from a professional viewpoint

- The rules change
- Public Transport becomes essential
- One of the worlds most powerful countries did not perform well why?
- The Olympic games is an excellent experimental platform to explore long term approaches to urban planning
- The games have a long term legacy which is far more significant than 2 weeks of sport





It is structured as follows:











- 1. Introduction
- 2. Background
- 3. Approach
- 4. Performance
- 5. Lessons





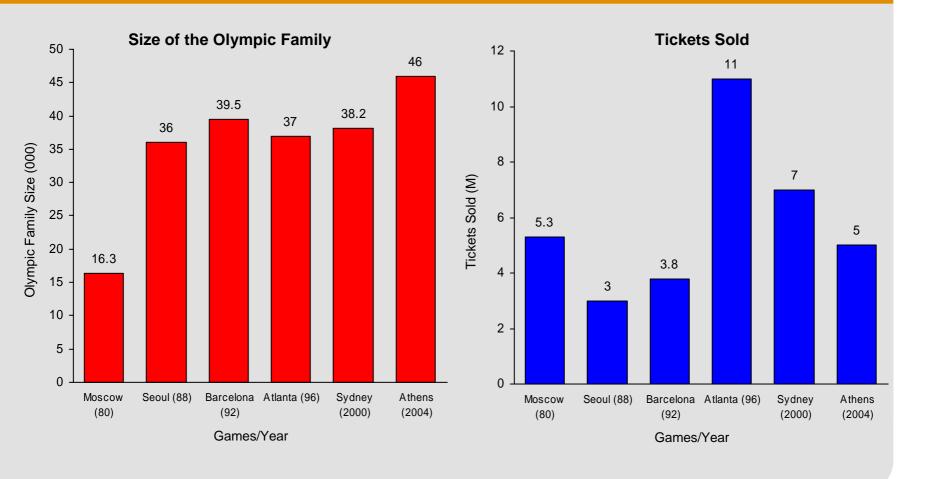
The summer Olympic games represents the biggest urban transport planning challenge in the world

- Cities will experience the largest demand for travel in their history
- In addition to catering for the millions of games related trips, planners must also maintain an effective city transport system for residents
- Media scrutiny means the actions of planners are watched by a worldwide audience





Transport must be provided for 40K athletes/officials each day and >3-11 M spectators over 2 weeks







A range of markets must be catered for using substantial and diverse transport resources

Scale of Participants and Transport Resources – Sydney 2000

Market	Size	Services	
T1-T3 – Olympic VIP's	4,650	Olympic Car Fleet – 4,700 vehicles	
T4 – Athletes	10,800	Athlete Bus Network	
T4 – Officials	7,600	Officials Bus Network > 3,850 Buses	
T5 – Media	19,800	Media Bus Network	
Spectators	7,000,000	Public Transport	

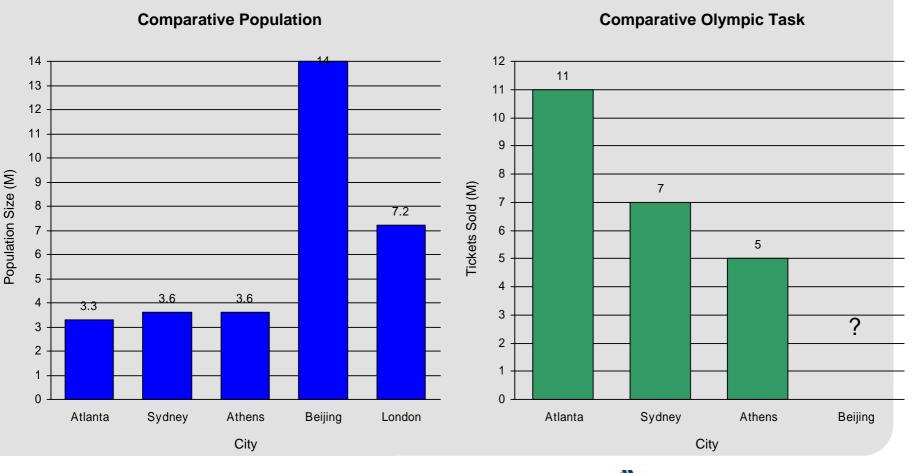
Source: Based on Bovy, P. 'Transport and Exceptional Public Events' ECMT Feb 2002







There are big differences in the circumstances for the games in each city.....



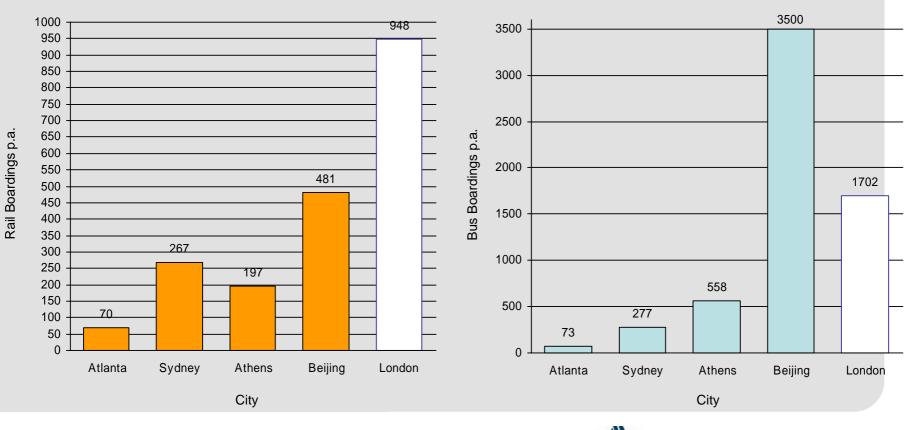
MONASH University





These require different approaches and explain variations in games transport performance

Rail Trips p.a.



MONASH University





Bus Trips p.a.

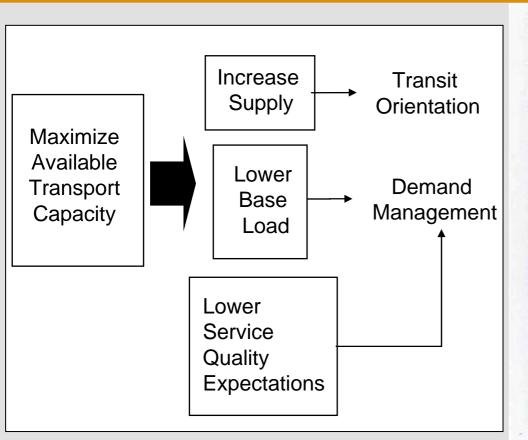



- 1. Introduction
- 2. Background
- 3. Approach
- 4. Performance
- 5. Lessons





All Olympic transport strategies aim to maximise available transport capacity









Each games transport system emphasises mass transit over the private car

- Every games system has emphasised public transport access
- Most have banned any other access mode particularly the private car
- This has been a harder path to follow for cities with small/little mass transit systems





This includes a range of measures to enhance the supply of services available

Measures to Increase Transport Supply

Transport Supply Measure	Atlanta 1996	Sydney 2000	Athens 2004
Expanded Railway		✓	✓
Enhanced Rail Capacity	✓	✓	✓
Expanded Bus System	✓	✓	✓
Olympic Lanes	X	✓	✓
New Technology Systems	✓	X	X





Demand management is now a core feature of all major event planning

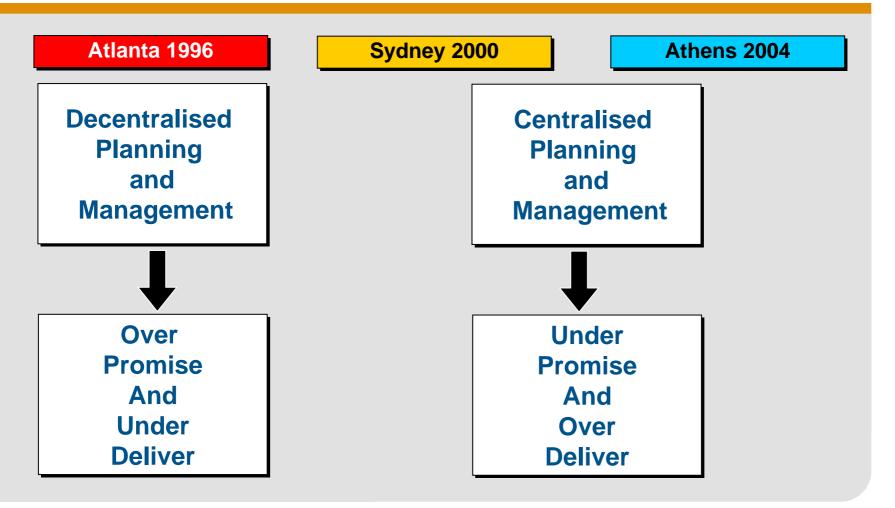
Demand Management Strategies

Transport Supply Measure	Atlanta 1996	Sydney 2000	Athens 2004
The Big Scare			✓
Employee Travel Planning	✓	\checkmark	√/?
Public Info. Campaign	✓	 ✓ 	✓
Test Events	X	✓	✓
School Vacation Retiming	x	 ✓ 	✓
New Technology Systems	✓	X	X





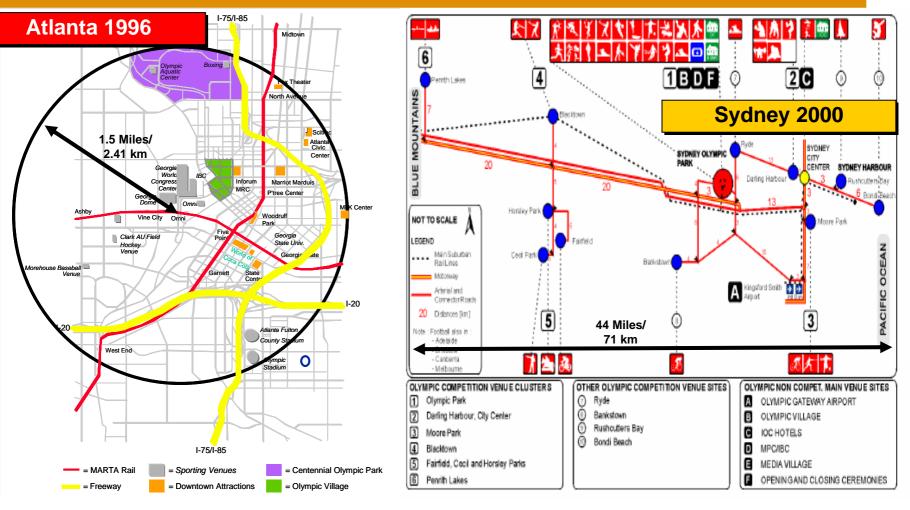
There were two key differences in the approach to public information management







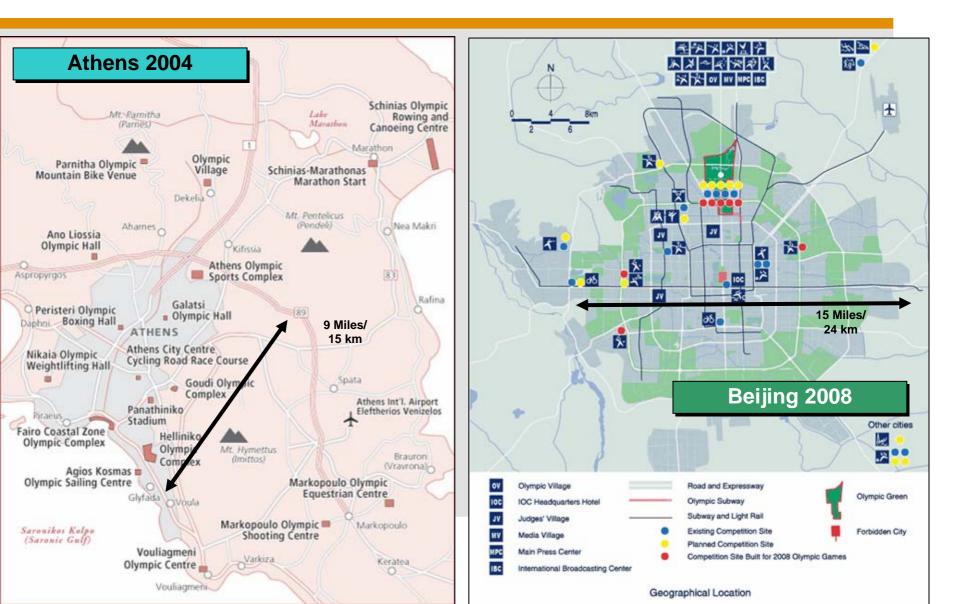
Atlanta and Sydney had a central concentrated event site and transport network



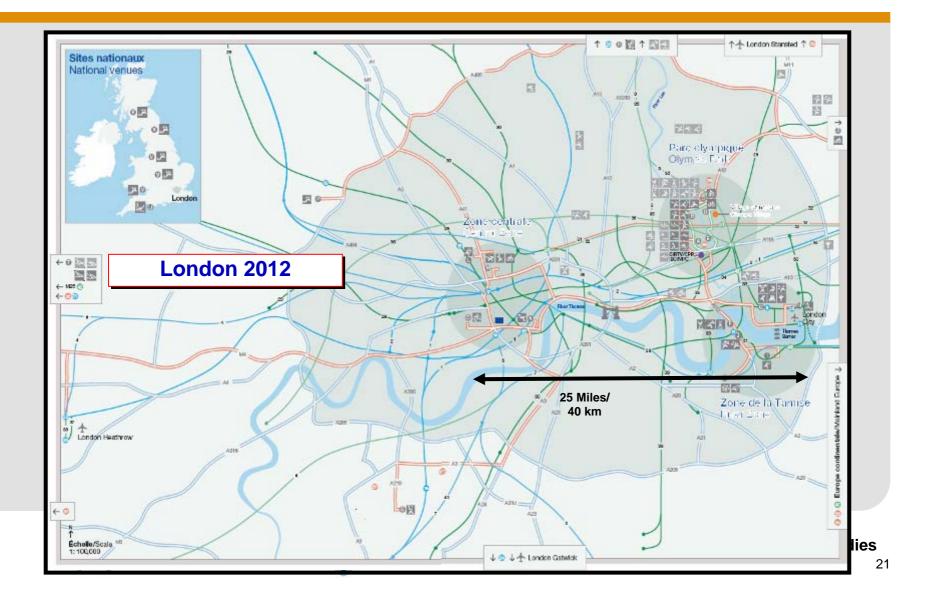




Athens didn't follow this model - Beijing will..



...and so will London





- 1. Introduction
- 2. Background
- 3. Approach

4. Performance

5. Lessons





The Sydney, Atlanta and Athens Olympic games were successful

- All events followed the planned schedule and were enjoyed by athletes and spectators worldwide
 - Every Olympic games has at least some problems – it is impossible to undertake such an enormous task without some problems emerging





However Sydney has been acclaimed as the 'best ever' in terms of organisation – transport was a big part of this



BUT IT WAS <u>NOT</u> PERFECT





Institute of Transport Studies

Athens 2004 was designated the 'dream games'



Atlanta had crowding problems on its transit system and many complaints regarding Olympic family access

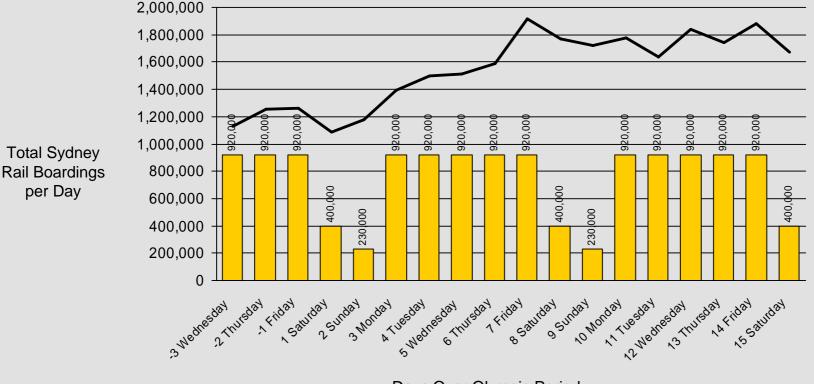






The emphasis on heavy rail was a key success factor in Sydney

Normal Base Rail Demand and Actual Olympic Loadings per Day - Sydney Metropolitan Region




Days Over Olympic Period





Sydney Olympic Park Station was a key part of this



- Well designed crowd handling
- Separate platform loading/unloading
- Estimated Capacity = 50,000 pax/ hour BUT (like Munich)
- Too close to event sites





Example of station location proximity mistakes



Volume bus access also needs careful management

Don't Do This







Institute of Transport Studies



New Public Transport Systems were a major investment for the Athens games



Public Transport System Development

New Tram System

• Two Major Routes (Started July 19th)

Metro System Development

- New Line to the Airport Opened (Started August 9th)
- Major refurbishment of One line

Urban Bus System Development

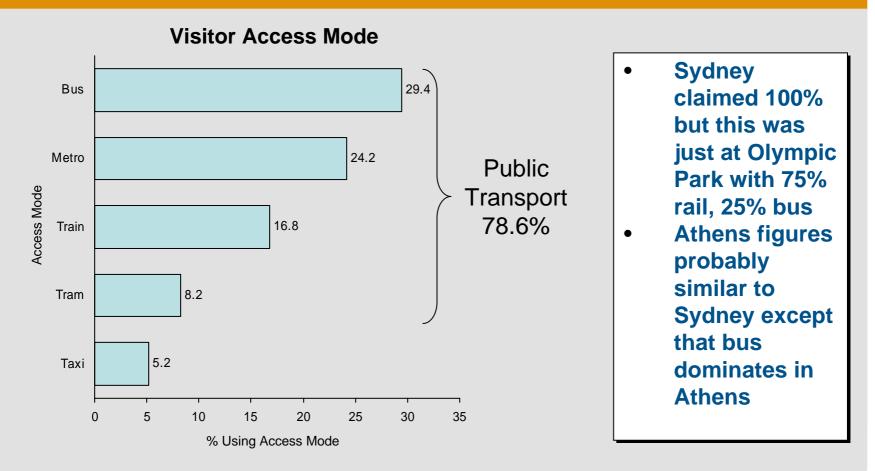
- 400 new buses
- 21 Olympic Bus Lines

Regional Inter-city buses

Renewal of fleet

Increased spans on all services

Athens public transport, mainly bus, access dominated spectator travel, like Sydney



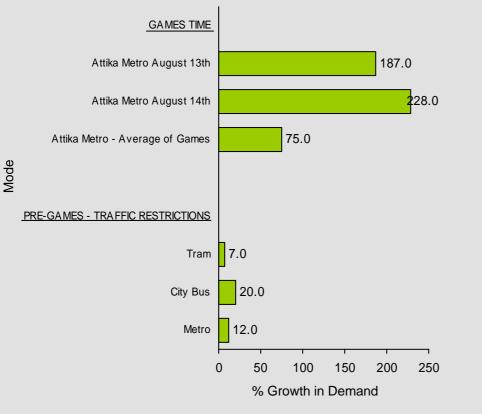
Source: MRB Hellas SA, VPRC and Research International Visitor Satisfaction Poll Early Results





Public transport demand growth was enormous

Growth in Public Transport Usage





Usage during games claimed at (per day):

•

- Bus 1,500K
- Metro 550K
- Rail 450K

Source: Kathemerini August 26th





Olympic (priority) lanes were not abused and proved successful (even in Athens!)



But Olympic family bus crewing was mighty tight

- Target service levels were 'slashed' (particularly media)
- Many compromises were made
- Some very tired and angry bus drivers
- Behind the scenes tactical planning was 'chaotic'







Many anecdotes of poor media network performance resulted

August 14th


 'Drivers slept in' – 5:30-8:30 a.m. bus departures to shooting events didn't turn up – drivers working on opening ceremony crowd last night to 4a.m.

August 25th

 Buses arrive later and later. When it arrives it parks and waits to fill up taking 1.5 hours. On 2 occasions I have witnessed media members loose their cool and storm off the bus

August 27th

 Media started the day at 2:30a.m. to get to Ancient Olympia, hundreds of media congregated at 9p.m. to get home and only one bus came!




A few Athlete and Technical Official issues also emerged – all were early in the games

Pre-Games

- Canada, Poland, France protest about transport to Schinias rowing course
 Pre-Games
- Australian OC boss John Coates "transport was pretty quick.. we were going well until a Greek policeman stopping in the Olympic lane to get a coffee"

August 26th

 UK Athlete "there were a few problems with transport at the beginning, but the Greek authorities got it together"



However the overwhelming view was that Athens Olympic Family transport was effective

August 24th

 Panos Protopsaltis "Our surprises have all been positive surprises"

International Media

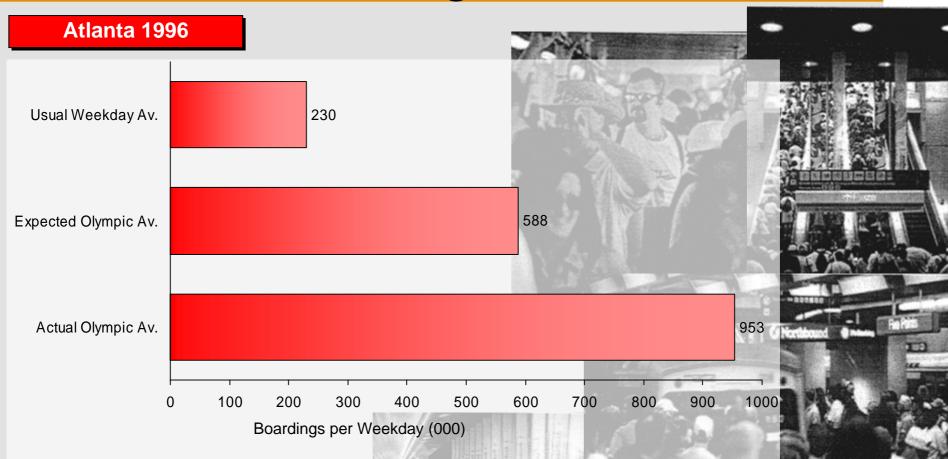
• All highly positive

Athletes

• All highly positive



The Atlanta rail system carried enormous loadings



Source: Booz Allen Hamilton 'Olympic Transportation System Management, Systems and Operations Review' January 1997

MONASH University

Engineering

But Atlanta lacked bus capacity – this led to many compromises on network design

Atlanta - Bus Capacity Problems

- Some 200 Buses Short of Requirements
- Poor maintenance performance
- Poor driver availability
- Many lost drivers
- Problems of a 600 bus operator trying to run 2,400 vehicles

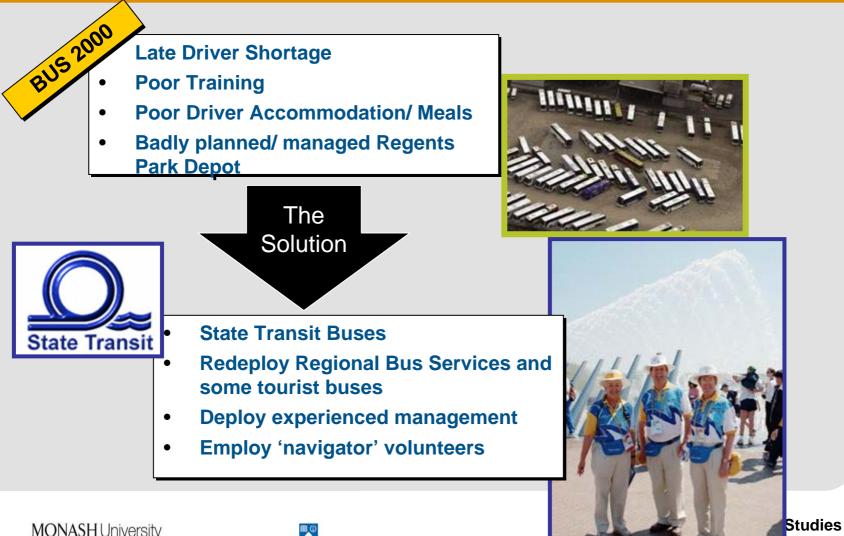


Resulted in:

- Many Compromises in Network Design
- Lower than expected service levels
- Media amongst those affected



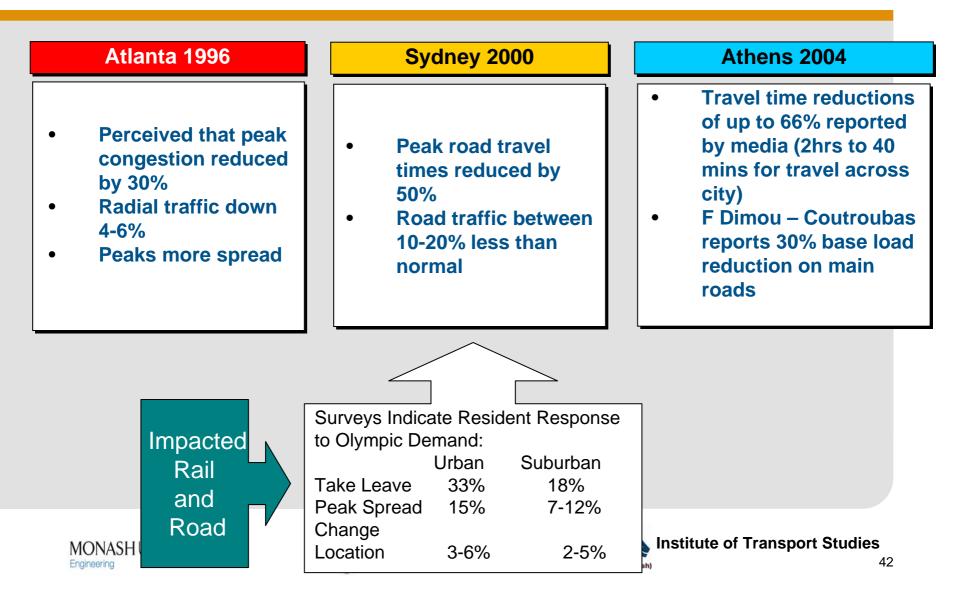
Sydney nearly had similar problems – but these were addressed (at a very late stage)



41

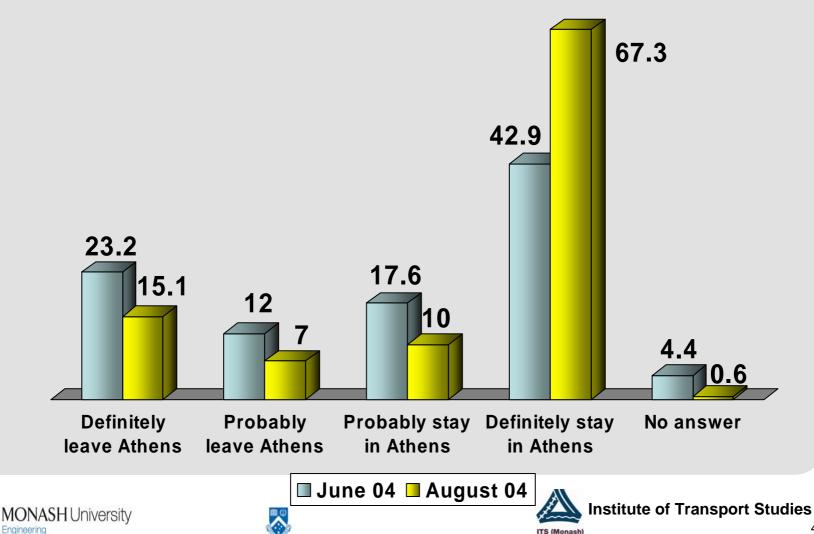


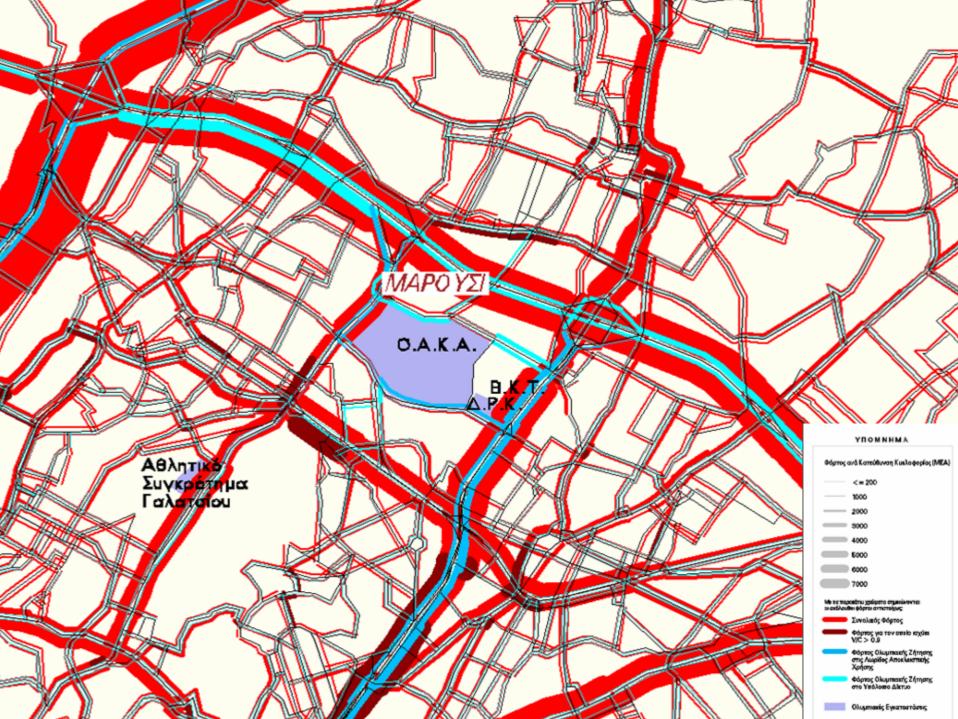
Demand management was successful in reducing traffic in all cities




Research for Traffic Measures during Olympic Games – ATHENS 2004

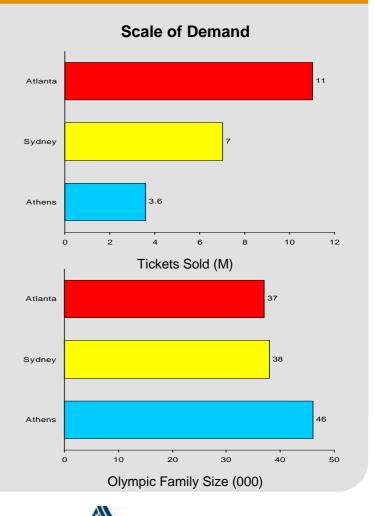
What are you personally planning to do during Games time?





In hindsight Atlanta's transit system was far too small and the demand far too great





ITS (Monash)





Where Sydney did have problems it was related to excess car access

Sydney 2000

- The size of demand is too large to make car access feasible
- Sydney's biggest problem at Horsley Park (Day 3) was caused by excessive car access
- Car access to Park and Ride Sites was consistently problematic since it was difficult to predict







Olympic gridlock . . . traffic came to a virtual standstill on Wallgrove Rd on Monday because too many people ignored public transport options




- 1. Introduction
- 2. Background
- 3. Approach
- 4. Performance

5. Lessons





A number of factors made Sydney and Athens successful








A number of factors made Sydney successful

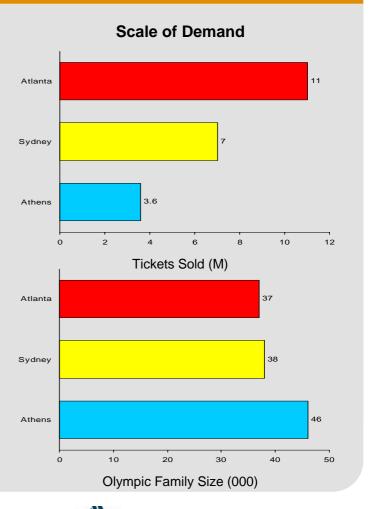
 Testing - early infrastructure completion (Sydney) - correlation between success and testing Keeping it simple - low tech – e.g. the millennium train deferral Centralised planning but decentralised control - e.g. bus service dedication ownership by the doers **Oversupply (Sydney) and flexibility**





Atlanta had some more substantial challenges – bus service under-resourcing had a critical impact

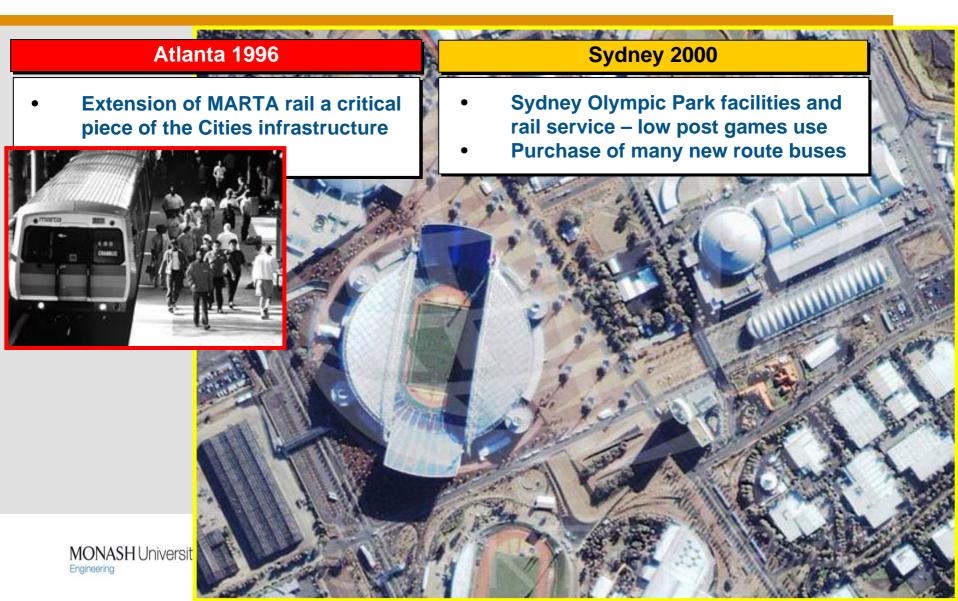








It is interesting to contrast longer term games performance – Atlanta has probably benefited more than Sydney



In Athens there are many calls to maintain high public transport service levels

Kathemirini 24th August

"I've concluded that this festive atmosphere isnt just due to the Olympic Games, but also to public transport, which is still running late....when the railways wern't working before the games started business dropped off to the usual level for the season. <u>The experts should</u> <u>realize that if they keep public transport running until 2-3a.m. more</u> <u>people will go out</u>."

"Dramatically extending the timetable has dramatically increased the popularity of public transport."



Traffic restrictions will also be maintained

Kathemirini August 26th

- Central Athens has a seasonal odd and even number plate ban which usually stops in August
- Transport, Environment and Public Order Ministry announces that the ban will stay in place till July 22nd 2005





The Athens 2004 transportation legacy will be more significant than 2 weeks of sport



Beijing will have many challenges but it also has many critical advantages



KEY LESSONS

- Transport resourcing don't under supply use the benefits of high capacity rail
- Transit emphasis limit/ban car use
- Manage expectations, manage demand
- Under promise and over deliver
- Ensure Olympic Family, particularly the media, are well catered for
- Concentrate event and non-event sites
- Keep it simple don't over stretch on issues like technology – ensure new systems are tested
- Test Events test test test test
- Centralised planning but decentralised control

