

FLASH EUROBAROMETER

ATTITUDES OF EUROPEANS TOWARDS AIR QUALITY

EU27



Number of interviews: 25.525

Fieldwork: 24/09-27/09/2012

UK 🤰

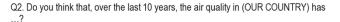
r 1

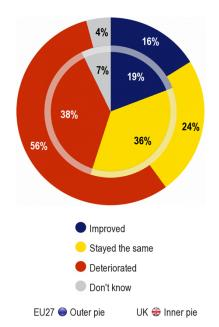
Number of interviews: 1.002

Fieldwork: 24/09-27/09/2012

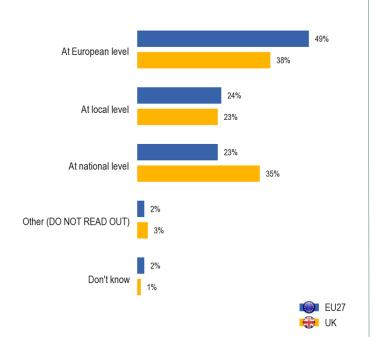
Methodology: telephone

1. CHANGES OVER THE LAST 10 YEARS AND LEVEL OF ACTION

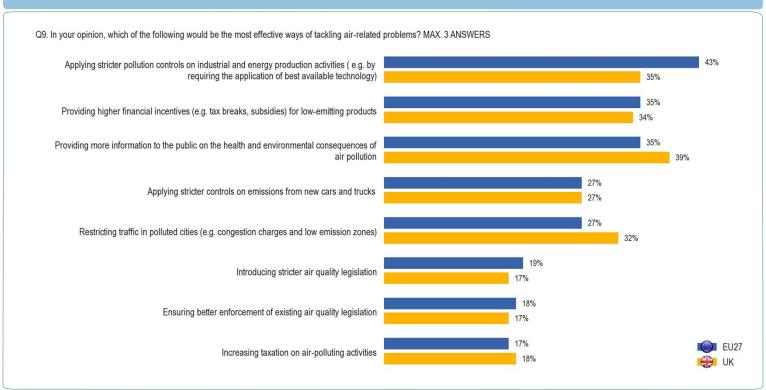




Q12. In your opinion, how can air pollution challenges be best addressed?



2. MOST EFFECTIVE WAYS OF TACKLING AIR QUALITY PROBLEMS



FLASH EUROBAROMETER 360 RESULTS FOR THE UK





FLASH EUROBAROMETER

ATTITUDES OF EUROPEANS TOWARDS AIR QUALITY



Number of interviews: 25.525

Fieldwork:

24/09-27/09/2012

IJK

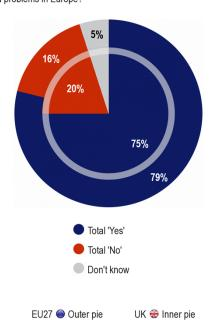
Number of interviews: 1.002

Fieldwork: 24/09-27/09/2012

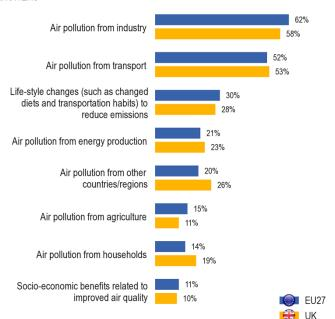
Methodology: telephone

3. THE EU ROLE IN TACKLING AIR QUALITY PROBLEMS

Q13. Do you think the EU should propose additional measures to address air quality-related problems in Europe?

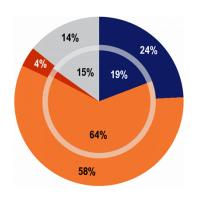


Q15. What do you think should be the main priorities of this new strategy? MAX. 3 **ANSWERS**



4. THE CURRENT EU LEGISLATION ON AIR-RELATED PROBLEMS

Q17. Do you believe that the existing EU air quality standards are adequate or not?



Yes, they are adequate and do not need to be changed

No, they should be strengthened

No, they should be weakened

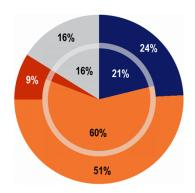
Don't know

Base: Respondents who have heard of the EU air quality standards (25% of the total sample)

EU27
Outer pie

UK 🏶 Inner pie

Q19. Do you believe that the existing national emission ceilings are adequate or not?



Yes, they are adequate and do not need to be changed

No, they should be strengthened

No, they should be weakened

Don't know

Base: Respondents who have heard of National Emission Ceilings directive (25% of the total sample)

EU27
Outer pie

UK 🏶 Inner pie

FLASH EUROBAROMETER 360 RESULTS FOR THE UK

